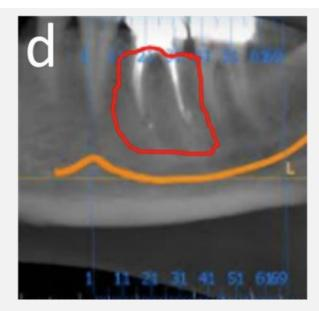
IVORYGraft

Case Report

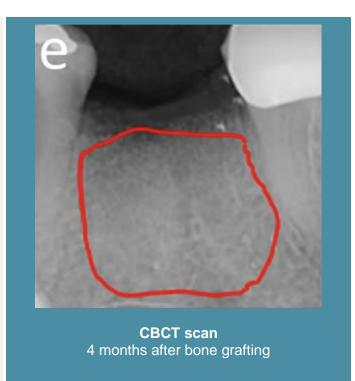
Graft: Ivory's Dentin Bone Graft

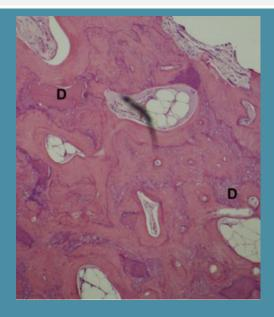
Application: Alveolar ridge preservation

By: Doctors at the Clinic for Oral and Maxillofacial Surgery, Shamir Medical Center



CBCT scanBefore extraction and bone grafting





Histology 4 months after bone grafting



CBCT scan4 months post grafting - implant placement